Geauga Metropolitan Housing Authority "Vendor Registration Instructions"





Please follow these instructions to register for the marketplace as a vendor

Click or Copy and Paste this URL:

https://ha.economicengine.com/requests.html?company_id=9827






Step 1: Marketplace Registration

Click "Register your Company"

You will be redirected to a form that will allow you to Create and Account





Step 2: Creating an Account

Enter your company name and click on "Search Companies"

If no company is found, click on "Register your company."

If your company was found, follow instructions to register as a salesperson.

Submit the request.





Step 3: Company Information

Complete Company Information Form

You must include all information unless it states "optional"

Be sure to check either "None" on the MWBE Classification, or all boxes that apply to your company



08:48 AM EDT

Please enter your company information below.

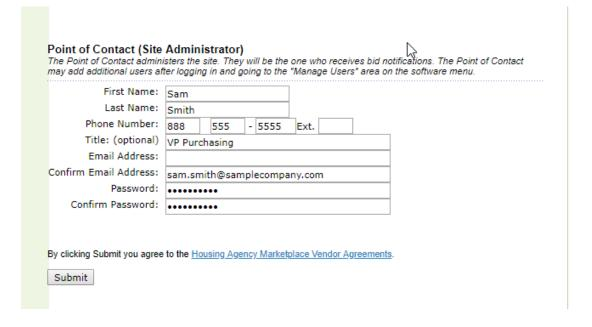
Company Information: Please enter your company information below	,
Note: All fields are required unless otherwise	n
_	

······································	
Company Name:	Sample Company
Address:	1212 Main St
City:	Anytown
State:	Alaska (AK) ▼
Postal Code:	55555
County:	Any County
Country:	U.S.A. ▼
Province: (optional)	
Timezone:	Alaska ▼
Web Address: (optional)	http://www.samplecompany.com
Contact Name:	Bill Jones
Contact Title:	President
Contact Phone:	888 555 - 5555 Ext.
Contact Fax: (optional)	
Contact Email:	bill.jones@samplecompany.com
Year Established:	2000
umber of Employees (include yourself): (optional)	25
MWBE Classification:	None (not Woman- or Minority-owned)
	Woman-owned Business Enterprise
	African-American Business Enterprise
	Hispanic-American Business Enterprise
	Native American Business Enterprise
	Asian Pacific-American Business Enterprise
	Asian Indian-American Business Enterprise
	Hassidic Jew-American Business Enterprise
out of the co	Qualified Disabled Veteran Owned
Other Classification	Section 2 Vandor [HIID Casting 2 Beachure]

Step 4: Point of Contact

Complete Point of Contact (Site Administrator) Information

Click Submit



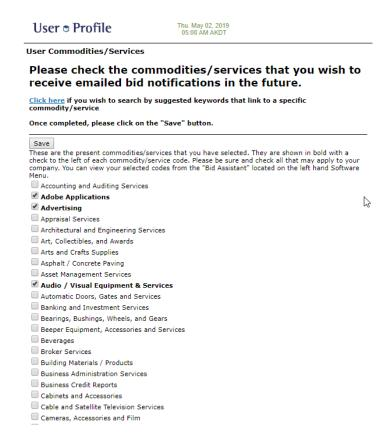


Step 5: Company Services / Commodities List

Check each box that is appropriate to your business

You may use the "Click Here" link to search for codes

Click Save & Continue





Step 6: Login to the Marketplace

Enter your email address and password to enter our marketplace.

You will be prompted to check a site usage agreement before entering our Marketplace.

Once you check this box and hit submit, you will then be allowed to enter.

THERE IS NO COST TO RECEIVE SOLICITATIONS FROM OUR AGENCY THROUGH THE HOUSING AGENCY MARKETPI ACE

